


Elemental tea bag wrap instructions: 1. Print out this sheet (best on thin paper). 2. Cut out the tea bag wrap stripes at the grey outlines (the white margins are for the binding).









3. Fold the tea bag wrap stripes at the white lines to tea bag wraps. (Origami is optional) 4. Glue the white margins together. 5. Put tea bags in the wraps. 6. Make friends with tea!